# Otsego County 4H Beef Cloverbud Project Book



Name:	
4-H Club:	
4-H Leader:	
Age as of Jan. 1st:	My favorite thing about my beef project is:





MSU is an affirmative-action, equal-opportunity employer. Michigan State University Extension programs and materials are open to all without regard to race, color, national origin, gender, gender identity, religion, age, height, weight, disability, political beliefs, sexual orientation, marital status, family status or veteran status.

# Objectives of the 4-H Cloverbud Beef Project

- 1. To gain experience caring for beef cattle.
- 2. To explore beef breeds and care.
- 3. To participate in group activities within your 4-H club.




#### NOTE:

- © Cloverbud projects are for the child to explore and discover project areas.
- © Cloverbud projects are not to be judged or placed in any 4-H activity.
- The responsibility of animal ownership should not lie solely with the child, but with the parents also.
- Safety of the child should be the primary concern of the cloverbud project.

# Information on My Project Beef Animal

1.	Your project beef animal is a:  Heifer Steer Calf Cow
2.	Number of 4-H meetings held:
3.	What breed is your beef animal?
	Draw a Picture of Your Beef Animal

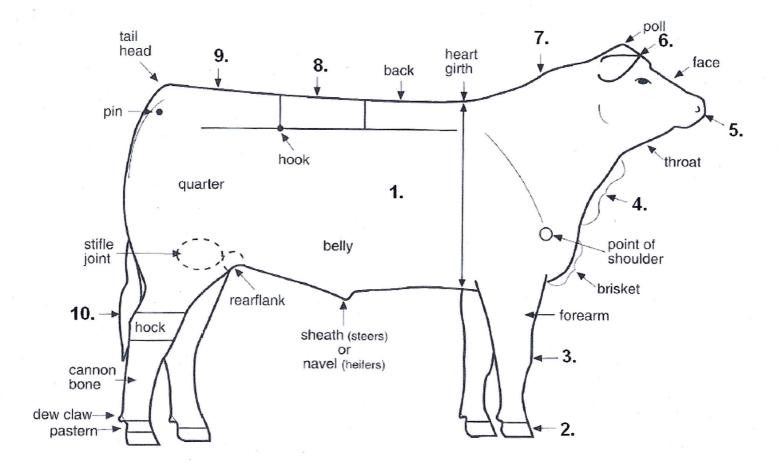
# Connect The Dots



### Parts of Beef Cattle

Use the words below to finish labeling the parts of beef cattle.

1.	6
2	7
3	8
4	9
5	10.



Loin	Crest
Ear	Muzzle
Dewlap	Knee
Rump	Switch
Rib	Hoof

### **Cattle By-Products**

The items below all contain cattle by-products: Circle the ones you and your family use.










































6

# Beef Cattle Maze

Help the cow find the barn



#### Beef Cattle Breeds

Identify the breeds of beef cattle by drawing a line to match the pictures below with the correct breed name.




Angus



Belgian Blue



Charolais



Chianina



Gelbvieh



Herford



Simmental




Scotch Highland

# Beef Glossary

Word Search

V	H	P	C	H	J	S	Q	G	Q	M	H	R	A
L	E	Z	U	J	M	7	A	F	L	B	E	E	F
W	R	A	L	A	/	E	Z	D	K	P		T	S
5	E	X	L	N	K	A	W	S	J	0	F	Y	D
X	F	C	7	G	0	K	S	A	S	7	E	E	R
R	0	V	Y	U	L	<b>T</b>	X	M	/	/	R	U	F
C	R	0	S	S	B	R	E	D	M	U	P	/	J
F	D	B	U	K	P	G	E	N	M	C	U	D	G
B	F	N		L	A	B	D	B	E	Y	Z	E	K
7	G	M	0	Q	B	0	V		N	E	X	W	H
G	H	A	C	W	S	Y	C	V	7	<b>T</b>	C	L	L
H	J	S	A	E	D	H	R	C	A	R	V	A	Q
U	B	U	L	L	F	N	F	X	L	E	B	P	W
A	K	D	F	R	G	U	V	Z	H	W	N	0	E

Veal Hereford Beef Steer Heifer Bull Calf Simmental Bovine Cud Cull Crossbred Angus Steak Dewlap



# Project Story

With the help of your leader, teen leader, parent or adult helper, answer the following questions about your project.

1.	The most important thing I learned was:
language and the second second	
10 To	
2.	Things I want to learn more about are:
<del></del>	

## **Photos**



Photos of your project animal can be attached to this page.



# 4-H Project Record Book End-of-Year Signatures



At the end of the 4-H year, when your project record book is complete, you will need to sign this page. Your leader and a parent will also look through this record book and sign in the spaces be-low.



4-H Member Signature	Date Signed

#### Parent/Leader Signatures:

By signing below, I am stating that I have reviewed this 4-H member's project record book, and to the best of my knowledge, the member completed this record book on their own and the in-formation provided in it is correct.

Title	Signature	Date Signed
Parent		
4-H Leader		

Rev. 1/2020 DLD

#### Otsego County 4-H Project Record Book Score Sheet:

CLOVERBUD (ages 5-7) Name:
4-H Age (as of Jan 1 current 4-H year)
The following pages/information should be included in your project book.
Work Completed  1. Information on My Project Beef Animal (Page 3)
2. Educational Pages (pages 4-9 and any others added) *Include pages/worksheets showing what you learned in your animal project this year. Add your own pages as you learn new things.*
3. Project Story (page 10)
4. Photos (Page 11)
5. Signatures (page 12)
6. Overall Project Record Book: Completed Cover and Signature pages. Book is complete and neat
7. Interview: Able to talk about their animal project with the judge.
*Evident that the 4-H member did the project work themselves, appropriate to their age.*
Additional Judge's Comments:

#### Award:

All Cloverbud Animal Science Project members receive an "A" Ribbon for a completed project book